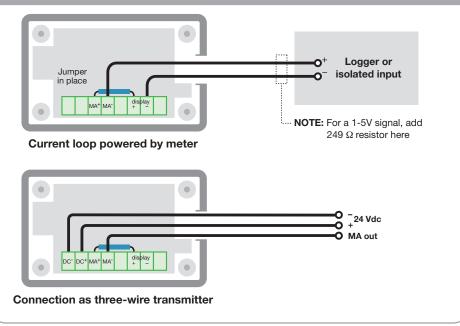
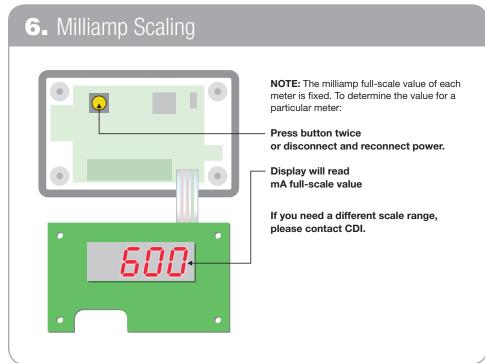
5. Wiring the Milliamp Output



Installation and Startup Guide for CDI 5200 and 5400 Flowmeters

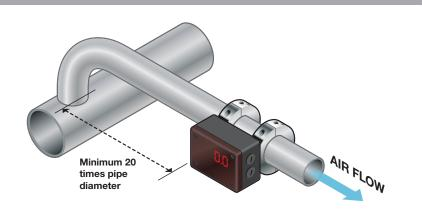
Please refer to the data sheets for more detailed instructions.



CDI Meters, Inc.

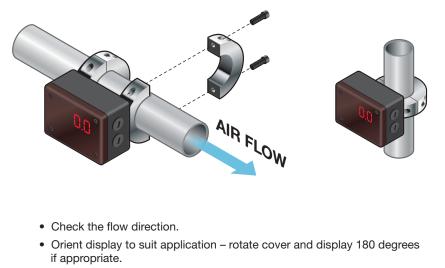
3R Green Street Woburn, MA 01801 866-885-2462 ©2017 CDI Meters, Inc.

1 Meter Location



- Maximum pressure is 200 psi in Sch. 40 steel and Type L Copper. Consult CDI about other applications.
- Air must be free of water droplets. Locate the meter downstream of a dryer.
- Provide at least 20 diameters of straight pipe upstream of the meter, or 30 if it is downstream of anything that could distort or concentrate the flow.

3. Mounting the Meter



• Do not over-tighten screws.

